
September 8. 2015

MRS. WEATHERS
Room 659



Find an empty seat and sit in it...quietly!

- Shortly after you enter class, I will ask for your attention. I will expect...
 - To see every student sitting in a chair ready to learn.







- Shortly after you enter class, I will ask for your attention. I will expect...
 - Quiet throughout the room.



- Shortly after you enter class, I will ask for your attention. I will expect...
 - Every student with the proper materials for learning (pencil, homework, binder)



GROUND RULES:


 You must have your lanyard around your neck at all times!

- Please wait in a quiet line outside the door until I invite you in.
- No hats
- You cell phone becomes mine if I hear or see it
- Be here to work…this is your job…you'll get paid for it later;)

- Shortly after you enter class, I will ask for your attention. I will expect...
 - Your eyes either on me, or on the day's warm up.







- Welcome to another school year:
- My name is Mrs. Weathers



Welcome to another school year:

• I am looking forward to teaching this year's curriculum. I hope that you will put forth your best effort every day.



Welcome to another school year:


 You are here to learn from me, each other, and your own experiences.



A little bit about me...

Outside of school: I go to workshops, conferences, in-service meetings, college classes, and seminars.


I have a <u>high school diploma</u>, a <u>Bachelor's Degree</u> from San Diego State University and a <u>Master's</u> <u>Degree</u> from National University.







- A little bit about me...
 - I hang out with my two dogs



A little bit about me...

- My family ©






Hendrix



- A little bit about me...
 - I like having fun and making cool costumes

Last Halloween



A little bit about me...

 I love painting and drawing...and almost all types of creativity...check out my artwork on the walls!



- My Responsibilities
 - To Treat you with care and respect and care as an individual.



- My Responsibilities
 - To provide you an orderly classroom environment.

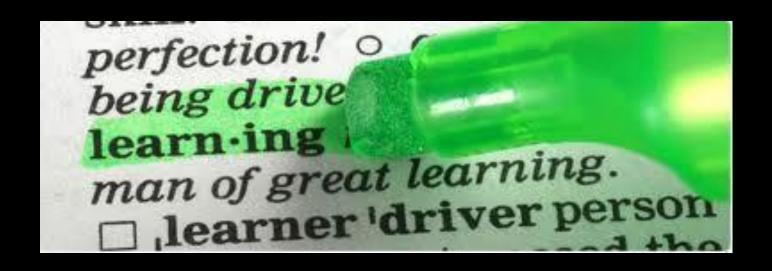


- My Responsibilities
 - To provide you the necessary discipline.



My Responsibilities

To teach you the required content.



My Responsibilities

To allow you room for creativity and expression.





















































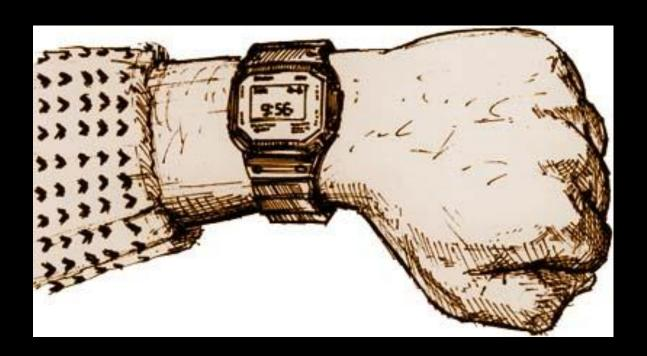
- Your Responsibilities
 - To treat me, yourself, and your peers with care and respect as individuals



Your Responsibilities

– To attend class every day ON TIME...


This means you will be IN YOUR SEAT when the bell ring...not running into the room or over at your friend's desk.



- Your Responsibilities
 - To be cooperative and not disruptive.



- Your Responsibilities
 - To study and do your best (success = effort)



- Your Responsibilities
 - To learn and master the required content.




 Activity! What 3-5 items should you bring to class from the pictures below?





























































































































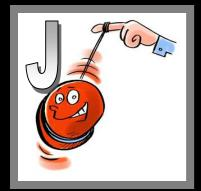



























• Which 3 are the most important?













Which 3 are the most important?







 What does it mean to come to class prepared?

– Materials to have everyday are the following:

 What does it mean to come to class prepared?

- Materials to have everyday are the following:
 - A sharpened pencil



- What does it mean to come to class prepared?
 - Materials to have everyday are the following:
 - A sharpened pencil
 - Binder including paper






- What does it mean to come to class prepared?
 - Materials to have everyday are the following:
 - A sharpened pencil
 - Binder including paper
 - Any assigned homework








- What does it mean to come to class prepared?
 - Materials to have everyday are the following:
 - A sharpened pencil
 - Binder including paper
 - Any assigned homework
 - A novel of your choice to read










Staying Organized

- I expect you to save all your handouts, lab write-ups, and assignments throughout the year.
- The easiest and neatest way to do this is in a binder.






Staying Organized

 I expect you to save all your handouts, notes, graded work, and tests throughout the year.

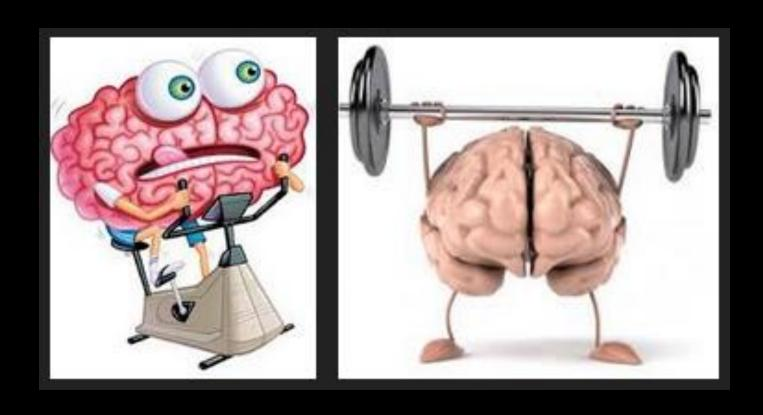




- At the beginning of class...
 - Come into class and take your seat.



- At the beginning of class...
 - Grab a warm up by the door and get started



- At the beginning of class...
 - Sharpen your pencil before class begins.
 - If you don't have a pencil, figure something out...DON'T ASK ME for YOUR materials!



- At the end of class...
 - Wait for ME to dismiss you...not the bell



- At the end of class...
 - Clean up your space (desk and floor)



- At the end of class...
 - Push in your chair.



 A strong start to class = A good class for everyone.



A poor start of class = A weaker class.



A poor start of class = A weaker class.




• Is this picture an example of students cheating?




- Is this picture an example of students cheating?
 - No, the students are working together and helping each other.



• Is this picture an example of a student cheating?



- Is this picture an example of a student cheating?
 - Yes, This student will definitely be in trouble.
 Cheating isn't worth it. It only cheats your hopes and dreams. See me, I'm paid to help you.



- You can teach by...
 - Showing someone where the correct response is located.



- You can teach by....
 - Point out, and walk students through examples in your journal.



You can teach by...


Go online and show more examples.



- You can teach by...
 - Teach your peer how you came up with the correct response.

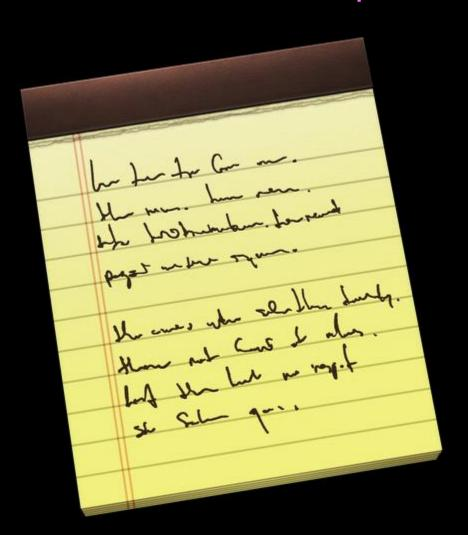


- If you are absent...BE PROACTIVE!
 - See me when you get back, I won't find you.



If you are absent...BE PROACTIVE!

Get the notes from the computer or a friend.



- If you are absent...BE PROACTIVE!
 - Go to our class website or edmodo



For your good work you will receive tickets!


- Being productive
- Volunteering to help during class.

You can use these tickets on Friday for our class raffle. If you don't like the prize that week, you can save your tickets and use them another week ©


TICKET




This year is your...




 This year is your...Please guess the mystery street below as I slowly remove the boxes.




- This year is your...Please guess the mystery street below as I slowly remove the boxes.
 - Raise your hand when you think you know.



- This year is your...Please guess the mystery street below as I slowly remove the boxes.
 - Raise your hand when you think you know.



- This year is your...Please guess the mystery street below as I slowly remove the boxes.
 - Raise your hand when you think you know.



- This year is your...Please guess the mystery street below as I slowly remove the boxes.
 - Raise your hand when you think you know.



- This year is your...Please guess the mystery street below as I slowly remove the boxes.
 - Raise your hand when you think you know.



- This year is your...Please guess the mystery street below as I slowly remove the boxes.
 - Raise your hand when you think you know.



- This year is your...Please guess the mystery street below as I slowly remove the boxes.
 - Raise your hand when you think you know.



- This year is your...Please guess the mystery street below as I slowly remove the boxes.
 - Raise your hand when you think you know.



- This year is your...Please guess the mystery street below as I slowly remove the boxes.
 - Raise your hand when you think you know.



- This year is your...Please guess the mystery street below as I slowly remove the boxes.
 - Raise your hand when you think you know.



- This year is your...Please guess the mystery street below as I slowly remove the boxes.
 - Raise your hand when you think you know.



- This year is your...Please guess the mystery street below as I slowly remove the boxes.
 - Raise your hand when you think you know.



 Please take advantage of this great opportunity to learn.



 There are billions of children in this world that would do anything to be sitting in your seat right now.



- A few ground rules that need to be followed along with the class code.
 - Don't shout out, please raise your hand.



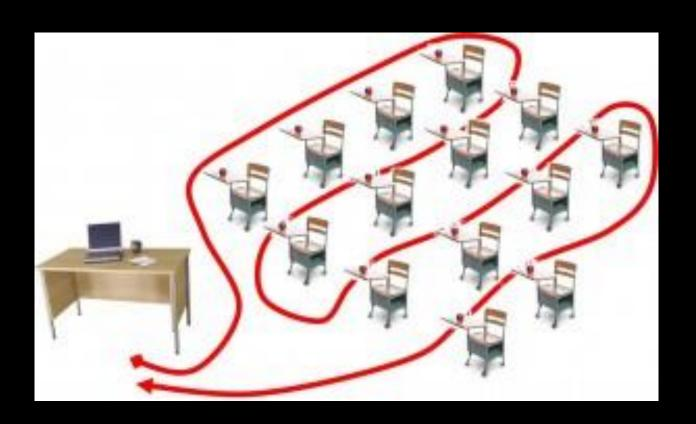
- A few ground rules that need to be followed along with the class code.
 - One speaker at a time.



- A few ground rules that need to be followed along with the class code.
 - No cross-room conservations ever.



- A few ground rules that need to be followed along with the class code.
 - Movement with a purpose (academic).



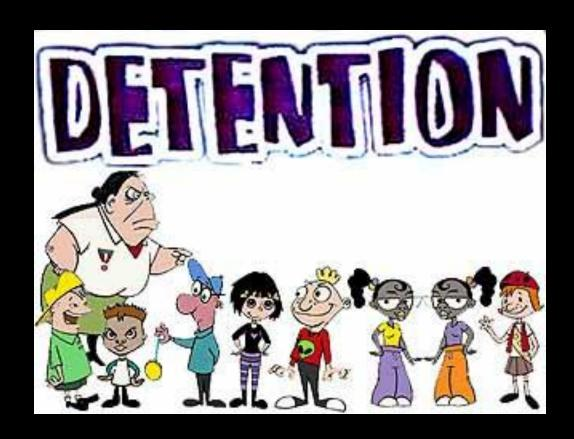
- Discipline and Class Rules
- All school wide expectations carry over into my classroom.



- Discipline and Class Rules
- You will be responsible for your actions, so please expect a consequence for ACADEMICS and BEHAVIOR actions.



- Times we will work on your behavior
- This will also occur after parent contact.
 - Break time (passing period)
 - Lunch time
 - After school



 You may require a letter of written reference from me at some point this year.



- You may require a letter of written reference from me at some point this year.
 - I would enjoying writing this letter for you.



- You may require a letter of written reference from me at some point this year.
 - I would enjoying writing this letter for you.
 - That reference starts today.



- You may require a letter of written reference from me at some point this year.
 - I would enjoying writing this letter for you.
 - That reference starts today.
 - I will always tell the truth about you good or bad.



Why You Will Succeed



- Why You Will Succeed
 - What is taught in this class is important



- Why You Will Succeed
 - What is taught in this class is important
 - I am teaching you…and I am very smart!;)



- Why You Will Succeed
 - What is taught in this class is important?
 - I am teaching you…and I am very smart!;)
 - You can Do it.





- Why You Will Succeed
 - What is taught in this class is important?
 - I am teaching you…and I am very smart!;)
 - You can Do it.
 - Never Give Up!





- Try and figure out the picture beneath the boxes.
 - Raise your hand when you know. You only get one guess.



























HELCOME

- Again,
 - Welcome to English...I look forward to getting to know each of you.

